# **SIRIUS Monitoring and Controlling:**

Overview of safety relays



# Sale of the second seco



**SIEMENS** 

Today, one of the key success factors is for machines and plants achieve the highest possible productivity. Standardized automation is playing a decisive role in achieving this goal as a result of the higher degree of flexibility and openness. Now if safety technology would follow this trend, your automation processess would become even more efficient. Siemens can offer you the optimum solution with our extensive safety portfolio – Safety Integrated: This safety system can be seamlessly integrated into standardized automation therefore creating the ability for machines and plants to operate more cost effectively. And it doesn't matter if it's a new design or a retrofit. SIRIUS <sup>®</sup> safety relays are an essential component in our seamless safety system portfolio. Practice-oriented and user-friendly, they meet all specified safety technology requirements and offer numerous additional advantages.





#### The seamless safety portfolio: Safety Integrated

More than 20 years of experience safety research and technology is reflected in our extensive Safety Integrated product portfolio. Whether for production or process industries – our program includes all elements essential for a seamless safety chain: From sensors through the evaluation equipment and up to safe shutdown. Today, this means that we are the only supplier that offers total solutions in the areas of detecting, evaluating and shutdown. All Safety Integrated products and systems are based on standard components, custom tailored for the world of Totally Integrated Automation <sup>®</sup>, and can be seamlessly integrated into your standard automation environment. This means that we can solve any safety application – simple or complex – quickly and cost-effectively.

Our SIRIUS Safety Integrated industrial controls are the specialists when it comes to seamless, integrated safety tasks on small or large scales. Whether for fail-safe detecting, commanding and signaling, monitoring and evaluating or starting and safe shutdown – our complete product range masters every challenge. This is true for basic up to more complex tasks that can be solved using standard filedbus systems such as AS-Interface and PROFIBUS.

#### Experts for each and every case: SIRIUS safety relays

SIRIUS safety relays are the essential elements of an integrated, seamless and costeffective safety chain. Whether involving EMERGENCY STOP shutdown, protective door monitoring or the optimum protection of presses or punches – our extensive range extends from cost-effective standard devices up to innovative, multi-function devices, all with an extremely high degree of flexibility. This is why we can really offer you a seamless portfolio that can tackle almost any application.

Our product set combines well-proven technology with innovative components and a high degree of functionality. The philosophy is clear: A maximum degree of safety with a maximum degree of cost-effectiveness. For example: Integrated diagnostics functionality and monitoring systems allow faults to be quickly detected, reduce undesirable downtimes and ensure a higher degree of availability for your machines and plants. In summary: Using SIRIUS safety relays not only reliable configures the complete safety chain but it does so quickly, simply and cost effectively.

#### SIRIUS safety relays: High performance across the board

- Using well-proven relay technology with positively driven contacts up to Category 4 according to EN 954-1.
- With redundant and diverse safety electronics up to Category 4 according to EN 954-1 and SIL 3 (Safety Integrity Level) according to IEC 61508
- With safety electronics and integrated contactor relays
- With expanded functionality
- With special functions

#### **SIRIUS** safety relays

#### **Standard devices**

- Electronic enable circuits – 3TK2840-42 basic units
- Relay enable circuits - 3TK282. basic units
  - 3TK2830 expansion devices
- Contactor relay enable circuits – 3TK2850-53 basic units
  - 3TK2856/57 expansion devices
- Multi-function
  3TK2845
- 511(20+5

#### **Special functions**

- Movement monitoring
  3TK2810-0 standstill monitors
- Press control
  - 3TK2834 two-hand control device
  - 3TK2835 overtravel distance tester

#### Accessories

Cover cap Fixing straps Screwdrivers

#### **Further information**

Simulations Trailer Insertion plate

#### Safety relays with basic functions

## Safety relays with electronic enable circuits



#### Fast, safe and wear-free switching

Evaluation units with electronic components are clearly establishing themselves in safety-related applications. It's natural – the advantages are quite clear: Due to permanent function monitoring and wear-free operation, a significantly higher switching frequency and longer electrical lifetime are achieved. The compact and light devices also permit a series circuit to be configured and even operational switching – e.g. using a PLC. The devices can be supplemented by the 3TK2830 expansion units if several or electrically isolated enable circuits are required in your application.

#### Highlights:

- Permanent function monitoring
- No wear as they switch electronically
- High switching frequency
- Long electrical lifetime
- Electronic sensors can be evaluated
- Sensor cables up to max. 2000 m
- Cascading possible
- Insensitive to vibration and dirt
- · Compact design, low weight
- Certified for the global market

Safety relays with relay enable circuits

#### Safety with electrically isolated contacts

SIRIUS safety relays with relay enable circuits are not just space-saving due to their compact design, but with pairs of positively driven NO contacts and feedback contacts offer a real plus when it comes to safety. This is how it works: If one of the contacts welds, then the other contact is used to shut down the circuit. A positively driven feedback signal contact (NC contact) detects the fault of the defective NO contact. Expansion units are available to increase the number of enable circuits. The 3TK2834 press control unit as safety-relevant evaluation unit is used for 2-hand operator consoles in press control systems.

#### Highlights:

- Compact design
- Electrically isolated safety outputs
- Also suitable for presses and punch controls
- Can be used up to an ambient temperature of max. 70 °C

# Safety relays with contactor relay enable circuits



#### The complete 3 in 1 device

We offer the perfect combination of electronic safety functionality and two redundant SIRIUS contactor relays with contacts. Pre-mounted, wired up, tested and certified as a unit. The only thing that you have to do is snap the complete devices onto the mounting rail. Simple, safe and quick.

#### **Highlights:**

- Electrically isolated enable circuits
- AC-15/DC-13 switching capacity
- Safe separation
- High mechanical and electrical endurance
- Certified as complete unit
- Faults are minimized and cost reduced as they are pre-wired in the factory
- Low mounting and installation costs

#### Safety relays with expanded functionality

#### 3TK2845 multi-function device



# Several safety functions combined in just one enclosure

Conventional safety applications – such as EMERGENCY STOP and protective door monitoring – could, up until now, only be implemented by using several individual safety relays. Our 3TK2845 multi-function devices now combine several functions in just one device. Two electronic and two relay enable circuits enable safety-relevant shutdown – with just few manual operations, fast and favorably priced.

#### **Highlights:**

- 2 sensor inputs (e.g. EMERGENCY STOP, protective door)
- Also suitable for protective door tumbler mechanisms (locks) and agreement button
- 2 electronic and 2 relay enable circuits

#### Safety relays with special functions

## 3TK2810-0 standstill monitor



### Increased safety in hazardous areas

The standstill monitor detects motor standstills without the need for sensors via the residual magnetization of the rotating motor. Once an adjustable threshold value is fallen underrun, it enables access to the hazardous areas via its outputs, e.g. by unlocking a protective door.

#### **Highlights:**

- No additional sensors required
- Fault signaling via diagnostic display
- Settable standstill time
- Suitable for application with frequency converters

# Description of the **basic functions**

#### SIRIUS safety relays and the safety chain

A safety chain generally comprises detecting, evaluating and shutting down functions.

#### This means in detail:

- **Detecting =** identifying a safety-relevant request, e.g. if an EMERGENCY STOP button is pressed or a hazardous area, protected by sensors, light grids or laser scanners, is entered.
- **Evaluating =** identifying a safety-relevant request and safely initiating the response, e.g. shutting down the enable circuits.

#### Shutting

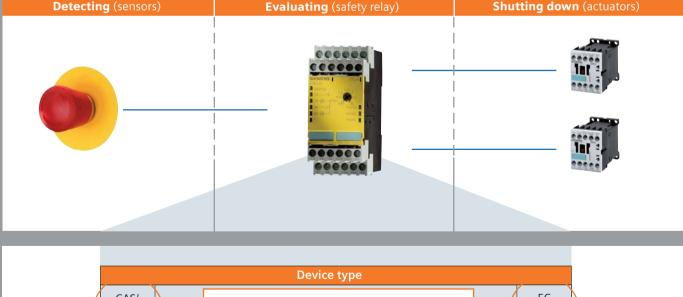
**down =** shutting down the potential danger, e.g. a power supply using the downstream contactor.

SIRIUS safety relays operate in the evaluating and responding area within this safety chain.

#### Functionality at a glance

Time is money. In order for you to quickly understand the specific functionality of the individual device types, we have illustrated the safety-related functions in a standard schematic layout. This is how it works: At a glance you can see the inputs in the sensor interface, the outputs and enable circuits in the actuator interface and the special safety logic.

In order to keep everything simple, the schematics only show the inputs and outputs that are required to explain the safety function. The power supply inputs and the sensors as well as actuators that can be connected to the interface have not be taken into account as they are not relevant for explaining the function.





#### Legend

Sensor interfac	Sensor interface								
S <sub>x</sub>	Sensor input								
CAS/OS	Cascading input or operational switching (operational switching: Connected, e.g. to a PLC output. This means that the machine control can switch the enable circuits and therefore the connected loads. The safety-related function is a higher-level function)								
A1	Power supply input as sensor input or cascading input (the cascading input: This is used to cascade/switch several safety relays with one another)								
Key-operated switch	Bypasses the sensor connected to S2 (3TK2845) (standard/service operation)								

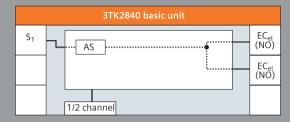
# Safety logicASAutomatic start: The device automatically starts after the enable conditions are<br/>fulfilled. A manual start is also possible by incorporating a START button in the feedback circuit<br/>(up to Category 3 according to EN 954-1)MSMonitored start: The device only starts after the enable conditions have<br/>been fulfilled and a start signal has been issuedAS/MSAutomatic/monitored start – depending on what has been parameterizedImage: Mathematical Start Star

Parameters	
AS/MS	Automatic/monitored start
1/2 channel	Single/two-channel sensor connection
CC	With/without cross-circuit fault monitoring

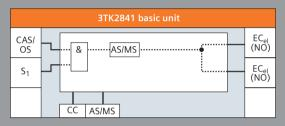
#### **Actuator interface**

EC <sub>XX</sub> (Y)	XX=	el: rel: cr: L1/L2/L3:	Enable circuit, electronic (not electrically isolated) Enable circuit, relay contact (electrically isolated) Enable circuit, contactor relay (electrically isolated) Main current paths
	. ·	NO: NO <sub>td</sub> :	NO contact NO contact, delayed
SC <sub>XX</sub> (Y)		el: rel: cr:	Signaling circuit, electronic (not electrically isolated) Signaling circuit, relay contact (electrically isolated) Signaling circuit, contactor relay (electrically isolated)
	Y=	NO: NC:	contact contact

#### 3TK2840-42 electronic enable circuits

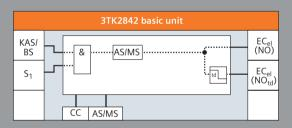


Туре	Max. achievable Category acc. to EN 954-1	Max. achievable SIL acc. to IEC 61508	Rated control supply voltage (V)	Autostart/ monitored start	Delay time (s)	Electronic sensors
3TK2840- BB40	3	2	24 DC	AS	-	Yes
3TK2841- BB40	4	3	24 DC	AS/MS	-	Yes
3TK2842- BB41	4	3	24 DC	AS/MS	0.053	Yes
3TK2842- BB42	4	3	24 DC	AS/MS	0.530	Yes
3TK2842- BB44	4	3	24 DC	AS/MS	5300	Yes



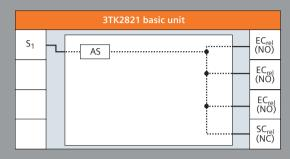
3TK2840- BB40	3	2	24 DC	AS	-	Yes
3TK2841- BB40	4	3	24 DC	AS/MS	-	Yes
3TK2842- BB41	4	3	24 DC	AS/MS	0.053	Yes
3TK2842- BB42	4	3	24 DC	AS/MS	0.530	Yes
3TK2842- BB44	4	3	24 DC	AS/MS	5300	Yes
1 —	Screw termina	I				

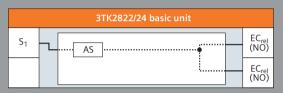
**2** — Spring terminal



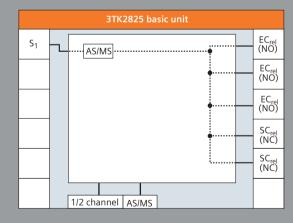


#### 3TK282. relay enable circuits









Туре	Max. achievable Category acc. to EN 954-1	Max. achievable SIL acc. to IEC 61508	Rated control supply voltage (V)	Autostart/ monitored start	Delay time (s)	Electronic sensors
3TK2821-CB30	3	2	24 AC/DC	AS	-	-
3TK2822-CB30	4	3	24 AC/DC	AS	-	-
3TK2823-CB30	4	3	24 AC/DC	MS	-	-
3TK2824-CB30	3	2	24 AC/DC	AS	-	-
3TK2824-BB40	3	2	24 DC	AS	-	-
3TK2824AJ20	3	2	115 AC	AS	-	-
3TK2824AL20	3	2	230 AC	AS	-	-
3TK2825-BB40	4	3	24 DC	AS/MS	-	-
3TK2825- AB20	4	3	24 AC	AS/MS	-	-
3TK2825-AJ20	4	3	115 AC	AS/MS	-	-
3TK2825AL20	4	3	230 AC	AS/MS	-	-
3TK2826-BB40	4	3	24 DC	AS/MS	-	yes
3TK2826-CW30	4	3	24240 AC/DC	AS/MS	-	yes
3TK2826-BB41	4	3	24 DC	AS/MS	0.053	yes
3TK2826-CW31	4	3	24240 AC/DC	AS/MS	0.053	yes
3TK2826-BB42	4	3	24 DC	AS/MS	0.530	yes
3TK2826-CW32	4	3	24240 AC/DC	AS/MS	0.530	yes
3TK2826-BB44	4	3	24 DC	AS/MS	5300	yes
3TK2826-CW34	4	3	24240 AC/DC	AS/MS	5300	yes




Screw terminal



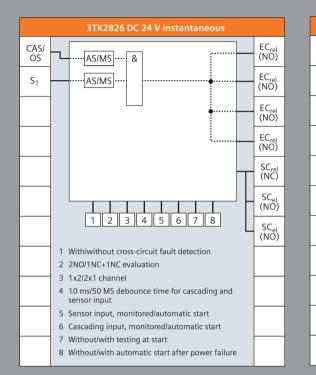


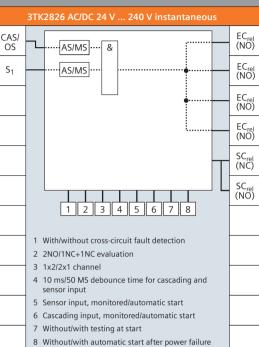
3TK2821

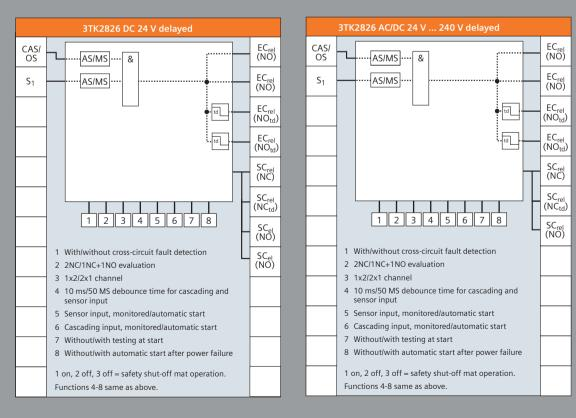




3TK2826 with opened front cover

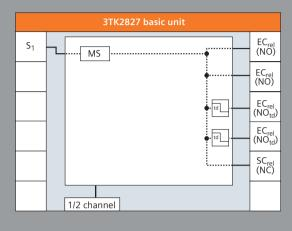


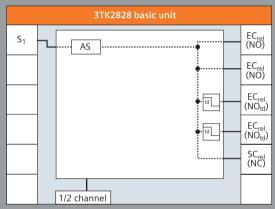




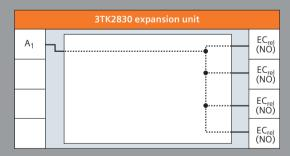
Detailed information on the functional principle and parameterization options of the 3TK2826 safety relays is provided by the online simulation at www.simens.com/safety-relays.

#### 3TK282. / 3TK283. relay enable circuits





Туре	Max. achievable Category acc. to EN 954-1 instantane- ous/delayed	Max. achievable SIL acc. to IEC 61508	Rated control supply voltage (V)	Autostart/ monitored start	Delay time (s)	Electronic sensors
3TK2827-BB40	4/3	-	24 DC	MS	0.530	-
3TK2827AB20	4/3	-	24 AC	MS	0.530	-
3TK2827AJ20	4/3	-	115 AC	MS	0.530	-
3TK2827AL20	4/3	-	230 AC	MS	0.530	-
3TK2827BB41	4/3	-	24 DC	MS	0.053	-
3TK2827AB21	4/3	-	24 AC	MS	0.053	-
3TK2827AJ21	4/3	-	115 AC	MS	0.053	-
3TK2827AL21	4/3	-	230 AC	MS	0.053	-
ЗТК2828- ВВ40	4/3	-	24 DC	AS	0.530	-
3TK2828AB20	4/3	-	24 AC	AS	0.530	-
3TK2828AJ20	4/3	-	115 AC	AS	0.530	-
3TK2828AL20	4/3	-	230 AC	AS	0.530	-
3TK2828BB41	4/3	-	24 DC	AS	0.053	-
3TK2828AB21	4/3	-	24 AC	AS	0.053	-
3TK2828AJ21	4/3	-	115 AC	AS	0.053	-
3TK2828AL21	4/3	-	230 AC	AS	0.053	-
ЗТК2830-СВ30	as for the basic unit	-	24 AC/DC	-	-	-
3TK2830AJ20	as for the basic unit	-	115 AC	-	-	-
3TK2830AL20	as for the basic unit	-	230 AC	-	-	-



Press control units									
3TK2834-BB40	4/-	-	24 DC	-	-	-			
3TK2834AB20	4/-	-	24 AC	-	-	-			
3TK2834- AJ20	4/-	-	115 AC	-	-	-			
3TK2834AL20	4/-	-	230 AC	-	-	-			
3TK2835-BB40	-	-	24 DC	-	-	-			
3TK2835AB20	-	-	24 AC	-	-	-			
3TK2835AJ20	-	-	115 AC	-	-	-			
3TK2835- AL20	-	-	230 AC	-	-	-			



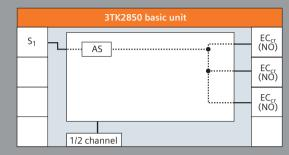


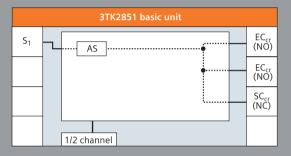


10|11

3TK2827

#### 3TK285. contactor relay enable circuits/basic units



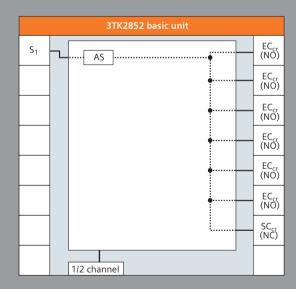


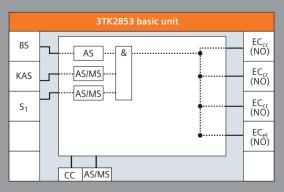
Туре	Max. achievable Category acc. to EN 954-1	Max. achievable SIL acc. to IEC 61508	Rated control supply voltage (V)	Autostart/ monitored start	Delay time (s)	Electronic sensors
3TK2850-BB40	3	2	24 DC	AS/MS	-	Yes
3TK2850- AJ20	3	2	115 AC	AS/MS	-	Yes
3TK2850-AL20	3	2	230 AC	AS/MS	-	Yes
3TK2851-BB40	3	2	24 DC	AS/MS	-	Yes
3TK2851-AJ20	3	2	115 AC	AS/MS	-	Yes
3TK2851-AL20	3	2	230 AC	AS/MS	-	Yes
3TK2852-BB40	3	2	24 DC	AS/MS	-	Yes
3TK2852-AL20	3	2	230 AC	AS/MS	-	Yes
3TK2853BB40	4	3	24 DC	AS/MS	-	Yes

1 —

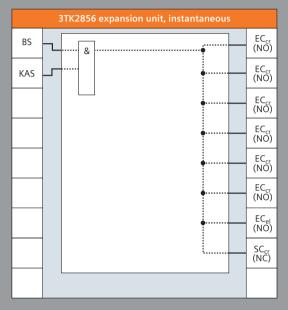
**2** — Spring terminal

Screw terminal



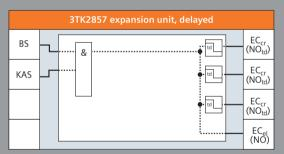


#### 3TK285. contactor relay enable circuits/expansion units



Туре	Max. achievable Category acc. to EN 954-1	Max. achievable SIL acc. to IEC 61508	Rated control supply voltage (V)	Autostart/ monitored start	Delay time (s)
3TK2856-BB40	as for the basic unit	3	24 DC	-	-
3TK2857BB41	as for the basic unit	3	24 DC	-	0.053
3TK2857-BBB42	as for the basic unit	3	24 DC	-	0.530
3TK2857BB44	as for the basic unit	3	24 DC	-	5300

1 — Screw terminal 2 — Spring terminal




12|13

# Function description for **expanded functions**

#### **3TK2845 multi-function device**

	N 954-1	SIL acc. to IEC 61508	supply voltage (V)	monitored start		sensors
<b>3TK2845-</b> HB40 4	4	3	24 DC	AS/MS	-	yes
<b>3TK2845-</b> HB41 4	4	3	24 DC	AS/MS	0.053	yes
<b>3TK2845-</b> HB42 4	4	3	24 DC	AS/MS	0.530	yes
<b>3TK2845-</b> HB44 4	4	3	24 DC	AS/MS	5300	yes
3TK2845-DB40 4	4	3	24 DC	MS	-	yes
3TK2845-DB41 4	4	3	24 DC	MS	0.053	yes
3TK2845-DB42 4	4	3	24 DC	MS	0.530	yes
3TK2845-DB44 4	4	3	24 DC	MS	5300	yes
3TK2845- EB40 4	4	3	24 DC	AS/MS	-	yes
3TK2845- EB41 4	4	3	24 DC	AS/MS	0.053	yes
3TK2845- EB42 4	4	3	24 DC	AS/MS	0.530	yes
3TK2845- EB44 4	4	3	24 DC	AS/MS	5300	yes
3TK2845FB41 4	4	3	24 DC	MS	0.053	yes
3TK2845FB42 4	4	3	24 DC	MS	0.530	yes
<b>3TK2845-FB44</b> 4	4	3	24 DC	MS	5300	yes
3TK2845- GB41 4	4	3	24 DC	MS	0.053	yes
3TK2845GB424	4	3	24 DC	MS	0.530	yes
3TK2845- GB44 4	4	3	24 DC	MS	5300	yes



3TK2845

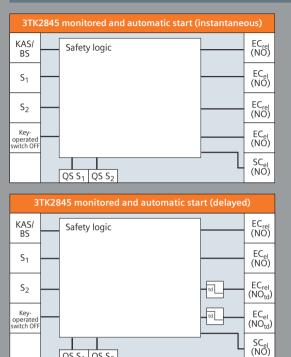


3TK2845 (delayed)



Spring terminal

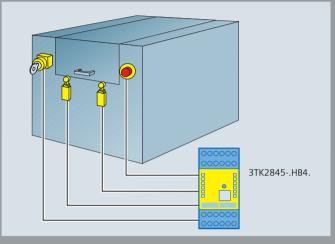
#### 3TK2845-.HB4. multi-function device "monitored and automatic start"



QS S<sub>1</sub> QS S<sub>2</sub>

Key-operated witch OFF

QS S<sub>1</sub> QS S<sub>2</sub>

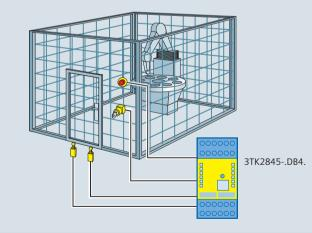


#### Example 3TK2845-.HB4.

Processing station with protective hood and EMERGENCY STOP

#### 3TK2845-.DB4. multi-function device "monitored start"

3TK2845 monitored start (instantaneous) KAS/ BS EC<sub>rel</sub> (NO) Safety logic EC<sub>el</sub> (NO)  $S_1$ EC<sub>rel</sub> (NO)  $S_2$ Key-operated witch OFF EC<sub>el</sub> (NO) SC<sub>el</sub> (NO) QS S<sub>1</sub> QS S<sub>2</sub> 3TK2845 monitored start (delayed) KAS/ BS EC<sub>rel</sub> (NO) Safety logic EC<sub>el</sub> (NO)  $S_1$ EC<sub>rel</sub> (NO<sub>td</sub>)  $S_2$ td



14|15

#### Example 3TK2845-.DB4.

Robot cell with protective door and EMERGENCY STOP

If required, these devices can be switched over from normal to service operation via a switch.

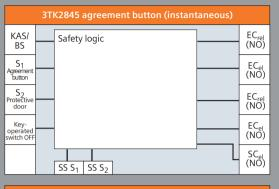
td

Detailed information on the functional principle and parameterization options of the 3TK2826 safety relays is provided by the online simulation at www.simens.com/safety-relays.

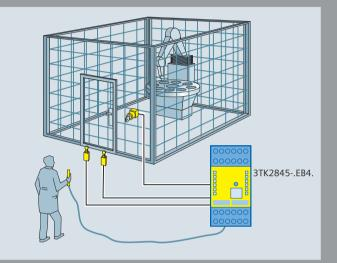
EC<sub>el</sub> (NO<sub>td</sub>)

SC<sub>el</sub> (NO)

#### 3TK2845-.EB4. multi-function device "agreement button"

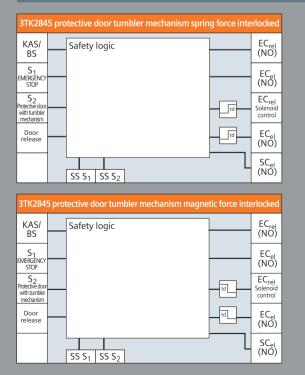


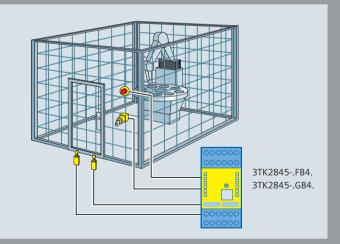




**Example 3TK2845-.EB4.** Robot cell with protective door and agreement button

#### 3TK2845-.FB4./.GB4. multi-function device "protective door tumbler mechanism spring force/magnetic force interlocked"



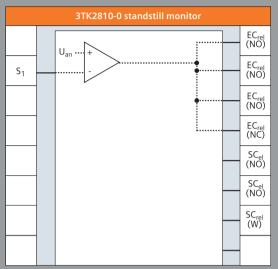


#### Example 3TK2845-.FB4. /.GB4.

Robot cell with protective door with tumbler mechanism and EMERGENCY STOP

Detailed information on the functional principle and parameterization options of the 3TK2826 safety relays is provided by the online simulation at www.simens.com/safety-relays.

#### standstill monitor 3TK2810.

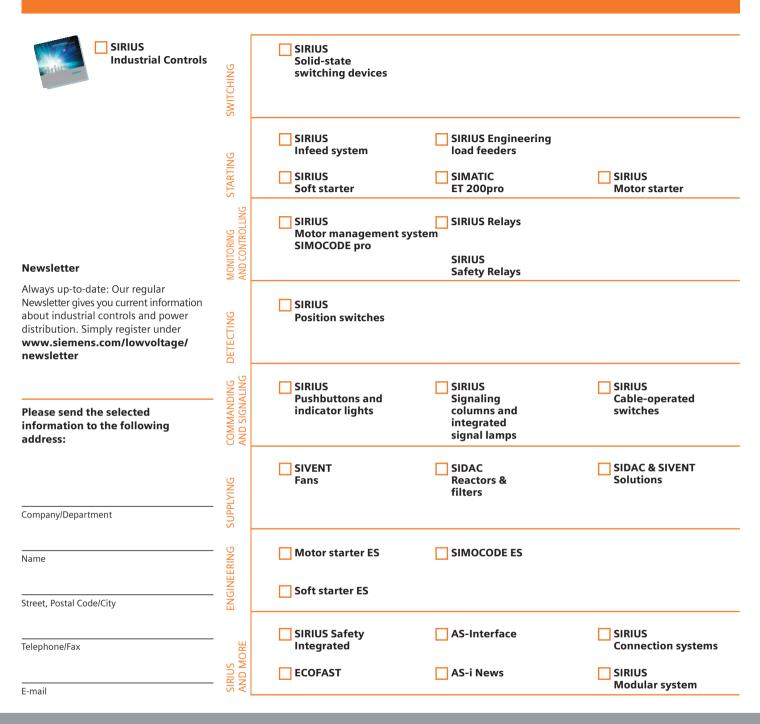


Туре	Max. achievable Category acc. to EN 954-1	Max. achievable SIL acc. to IEC 61508	Rated control supply voltage (V)	Automatic/ monitored start	Delay time (s)	Electronic sensors
3TK2810-0BA0.	4	3	24 DC	-	0.26	-
3TK2810-0GA0.	4	3	230 AC	-	0.26	-
3TK2810-0JA0.	4	3	400 AC	-	0.26	-

16|17



### Ordering by fax +49/911/978-3321 CD/Z1218



#### **Siemens AG**

Automation and Drives Low-Voltage Controls and Distribution P.O. Box 48 48, 90327 NUREMBERG, GERMANY

www.siemens.com/lowvoltage/technical-assistance www.siemens.com/sirius The information provided in this brochure contains merely general descriptions or characteristics of performance which in case of actual use do not always apply as described or which may change as a result of further development of the products. An obligation to provide the respective characteristics shall only exist if expressly agreed in the terms of contract.

All product designations may be trademarks or product names of Siemens AG or supplier companies whose use by third parties for their own purposes could violate the rights of the owners.